

PRELIMINARY -FOR REVIEW ONLY-

THESE DOCUMENTS ARE FOR DESIGN REVIEW ONLY AND NOT INTENDED FOR CONSTRUCTION, BIDDING, OR PERMIT PURPOSE. THEY ARE PREPARED BY, OR UNDER THE SUPERVISION OF:

UNIVERSITY PLACE PHASE 1D

RAM REALTY

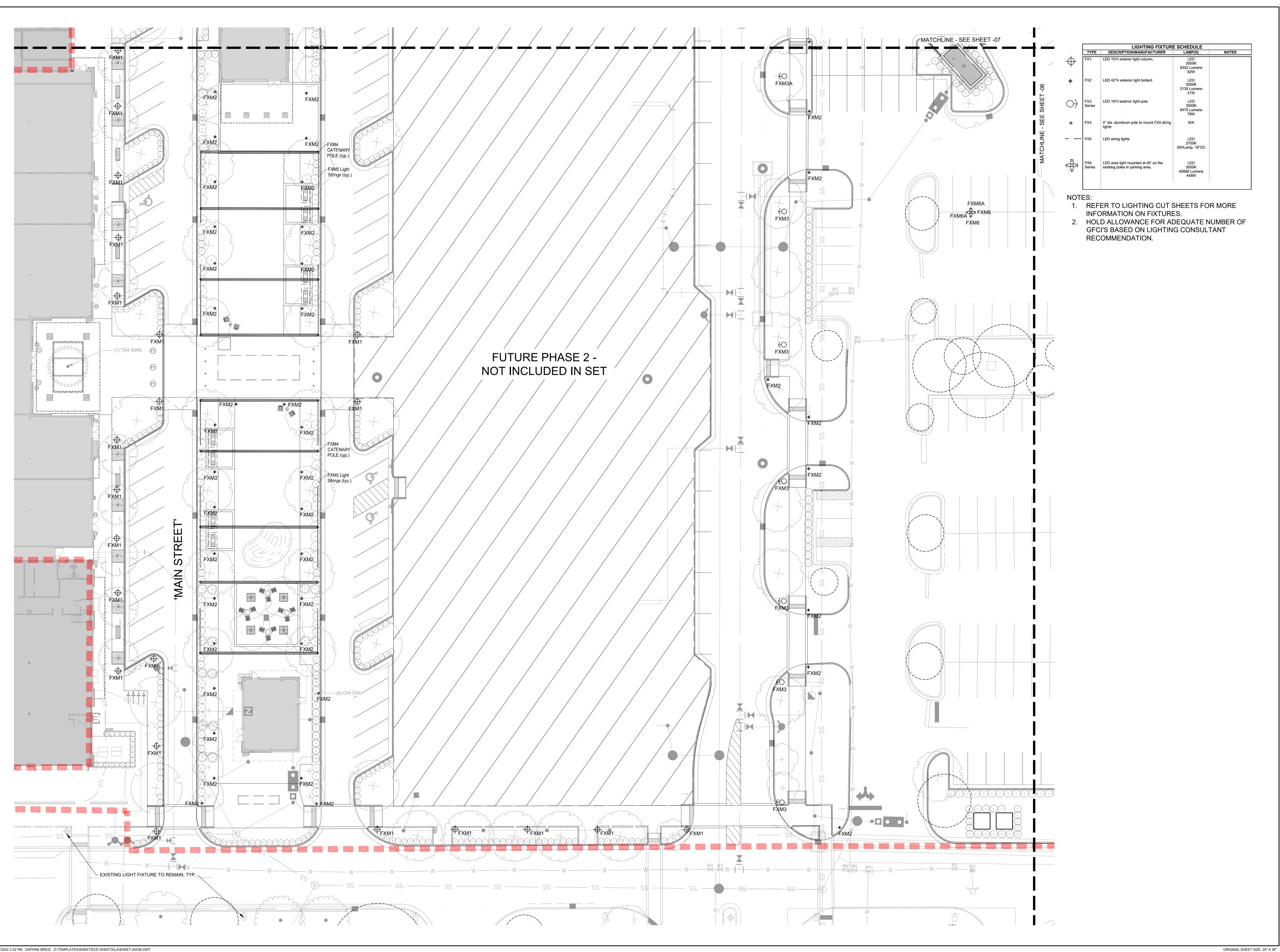
201 S ESTES DRIVE

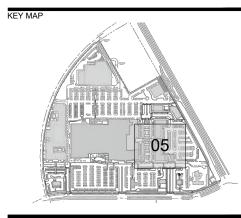
CHAPEL HILL, NC 27514

i	ANDDES	SIGN PROJ.# 1019418	
	F	REVISION / ISSUA	NCE
	NO.	DESCRIPTION	DATE
_	1	ZCP	11.12.2021
_	2	ZCP	04.22.2022
	3	ZCP	06.29.2022
	4	OWNER COORDINATION	07.26.2022
_	5	ZCP	08.24.2022
_			
_			
	DE	SIGNED BY: LD	

DRAWN BY: ZK CHECKED BY: AM

OVERALL LIGHTING PLAN





PRELIMINARY -FOR REVIEW ONLY-

THESE DOCUMENTS ARE FOR DESIGN REVIEW ONLY AND NOT INTENDED FOR CONSTRUCTION, BIDDING, OR PERMIT PURPOSE. THEY ARE PREPARED BY, OR UNDER THE SUPERVISION OF:

UNIVERSITY PLACE PHASE 1D

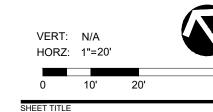
RAM REALTY

201 S ESTES DRIVE

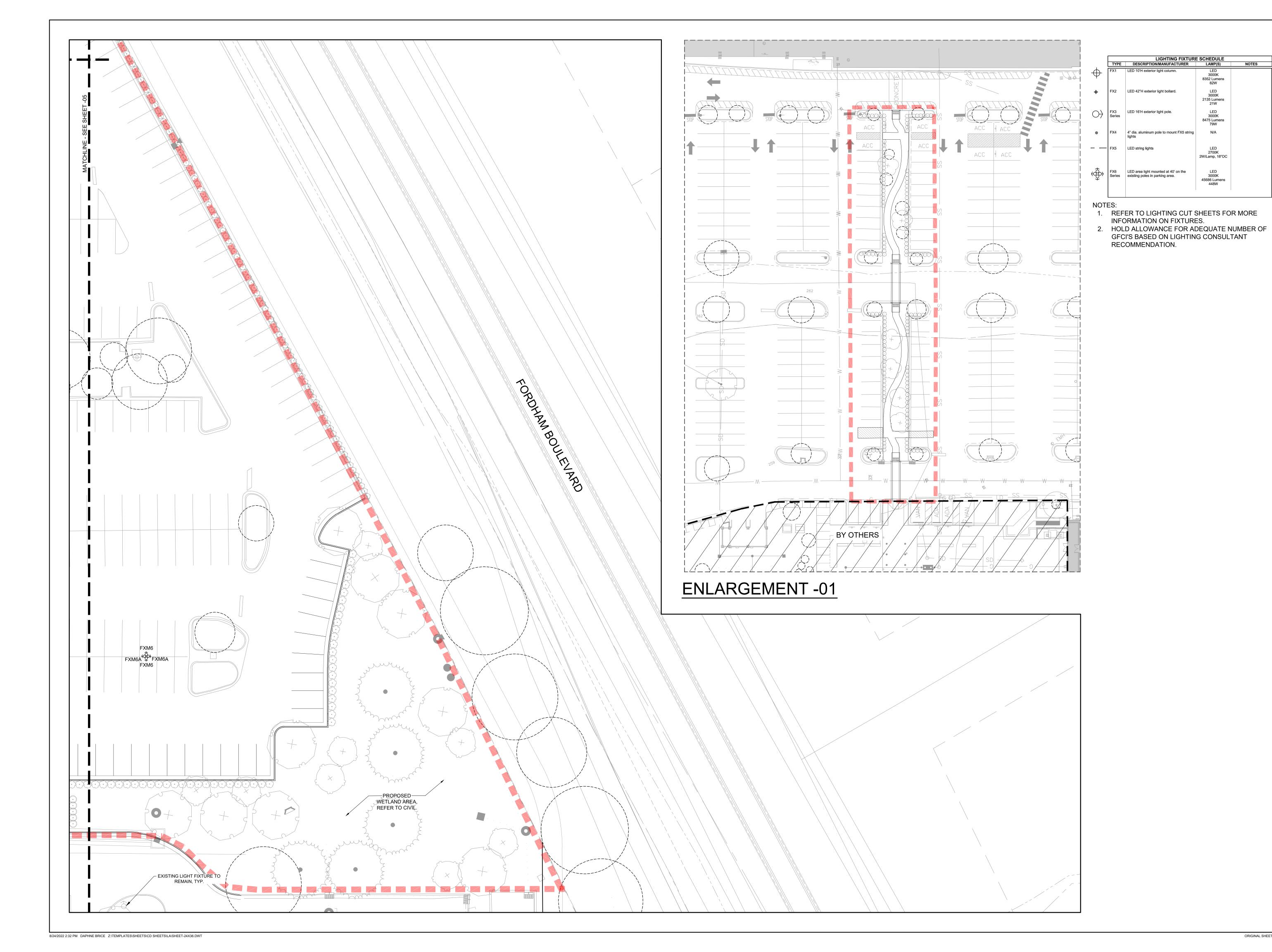
CHAPEL HILL, NC 27514

	LANDDES	SIGN PROJ.# 1019418		
,	F	REVISION / ISSUANCE		
	NO.	DESCRIPTION	DATE	
	1	ZCP	11.12.2021	
	2	ZCP	04.22.2022	
	3	ZCP	06.29.2022	
	4	OWNER COORDINATION	07.26.2022	
	5	ZCP	08.24.2022	
,				

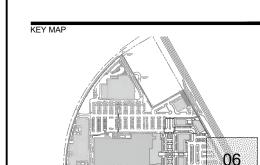
DESIGNED BY: LD DRAWN BY: ZK CHECKED BY: AM



LIGHTING PLAN ENLARGEMENT 5



LED 2700K 2W/Lamp, 18"OC



PRELIMINARY -FOR REVIEW ONLY-

THESE DOCUMENTS ARE FOR DESIGN REVIEW ONLY AND NOT INTENDED FOR CONSTRUCTION, BIDDING, OR PERMIT PURPOSE. THEY ARE PREPARED BY, OR UNDER THE SUPERVISION OF:

UNIVERSITY PLACE PHASE 1D

RAM REALTY

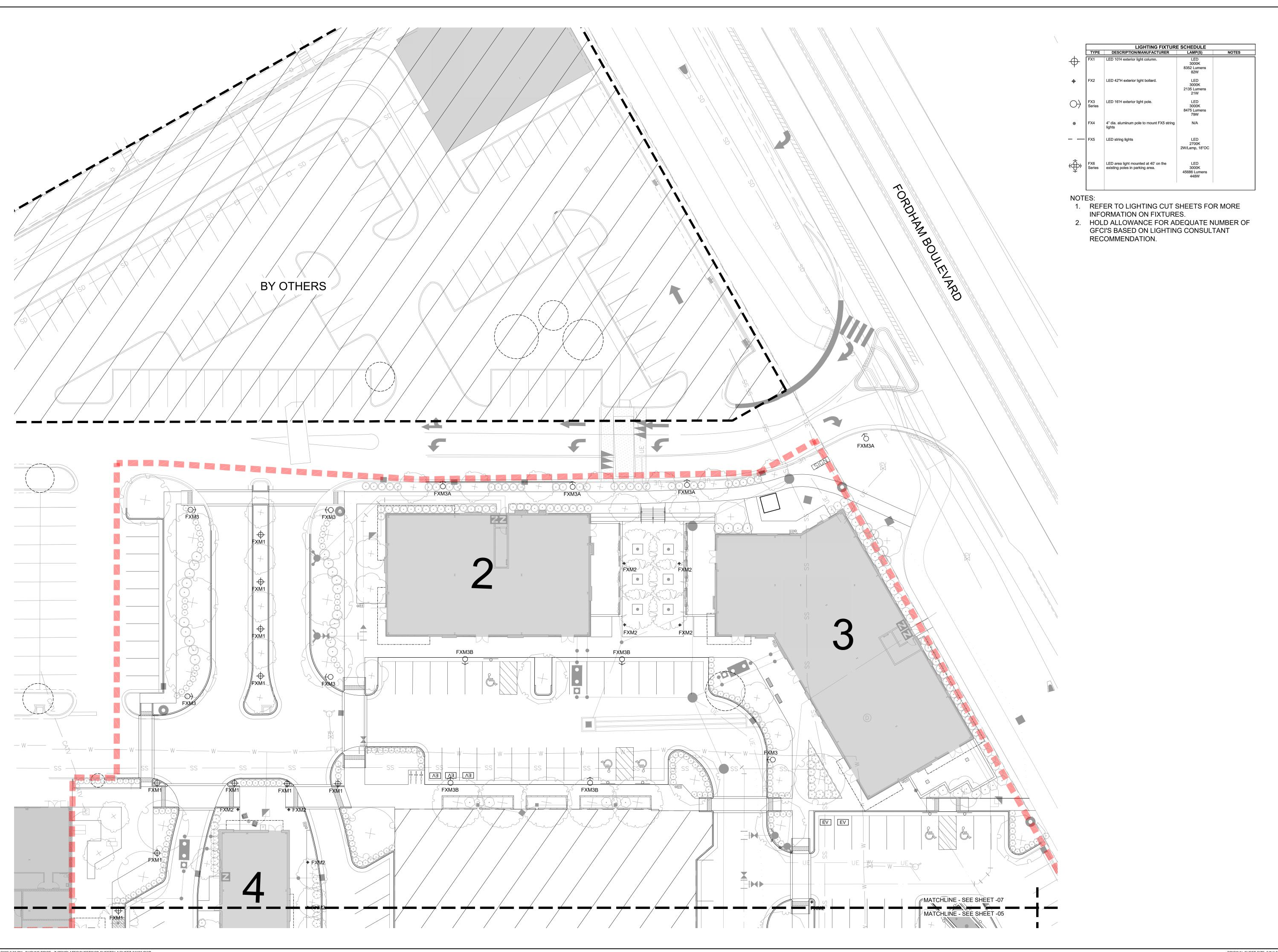
201 S ESTES DRIVE

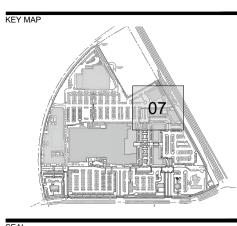
CHAPEL HILL, NC 27514

ANDDES	SIGN PROJ.# 1019418	
F	REVISION / ISSUA	NCE
NO.	DESCRIPTION	DATE
1	ZCP	11.12.202
2	ZCP	04.22.202
3	ZCP	06.29.202
4	OWNER COORDINATION	07.26.202
5	ZCP	08.24.202
DR	SIGNED BY: LD AWN BY: ZK ECKED BY: AM	

LIGHTING PLAN ENLARGEMENT 6

L6-06





PRELIMINARY -FOR REVIEW ONLY-

THESE DOCUMENTS ARE FOR DESIGN REVIEW ONLY AND NOT INTENDED FOR CONSTRUCTION, BIDDING, OR PERMIT PURPOSE. THEY ARE PREPARED BY, OR UNDER THE SUPERVISION OF:

UNIVERSITY PLACE PHASE 1D

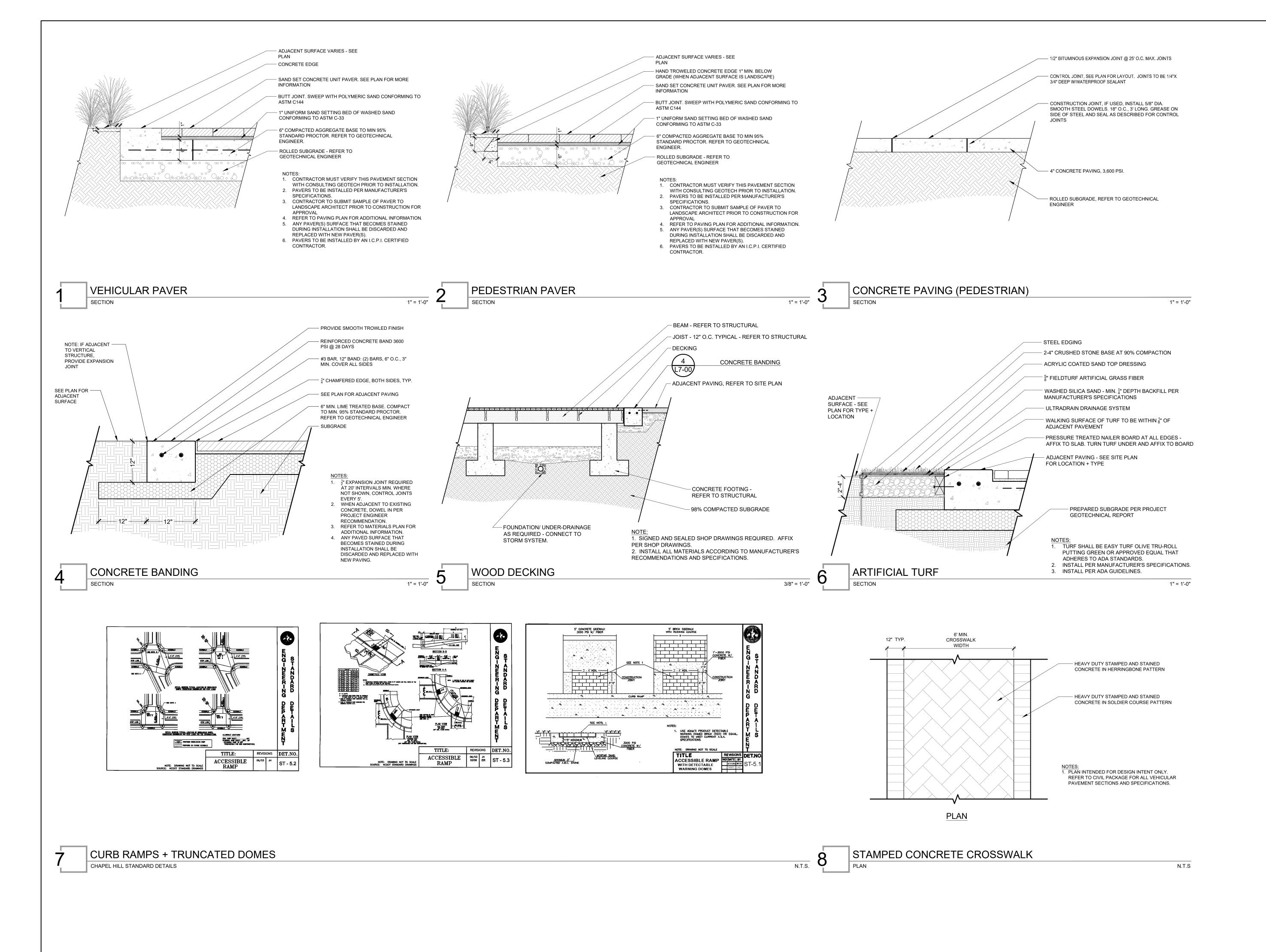
RAM REALTY

201 S ESTES DRIVE

CHAPEL HILL, NC 27514

	1019418	
F	REVISION / ISSUA	NCE
NO.	DESCRIPTION	DATE
1	ZCP	11.12.202
2	ZCP	04.22.202
3	ZCP	06.29.202
4	OWNER COORDINATION	07.26.202
5	ZCP	08.24.202
	SIGNED BY: LD	
	AWN BY: ZK IECKED BY: AM	

LIGHTING PLAN ENLARGEMENT 7



LandDesign.

223 NORTH GRAHAM STREET CHARLOTTE, NC 28202 704.333.0325 WWW.LANDDESIGN.COM

KEY MAP

PRELIMINARY
-FOR REVIEW ONLY-

THESE DOCUMENTS ARE FOR DESIGN REVIEW ONLY AND NOT INTENDED FOR CONSTRUCTION, BIDDING, OR PERMIT PURPOSE. THEY ARE PREPARED BY, OR UNDER THE SUPERVISION OF:

UNIVERSITY
PLACE PHASE 1D

RAM REALTY

201 S ESTES DRIVE

CHAPEL HILL, NC 27514

ZCP

08.24.2022

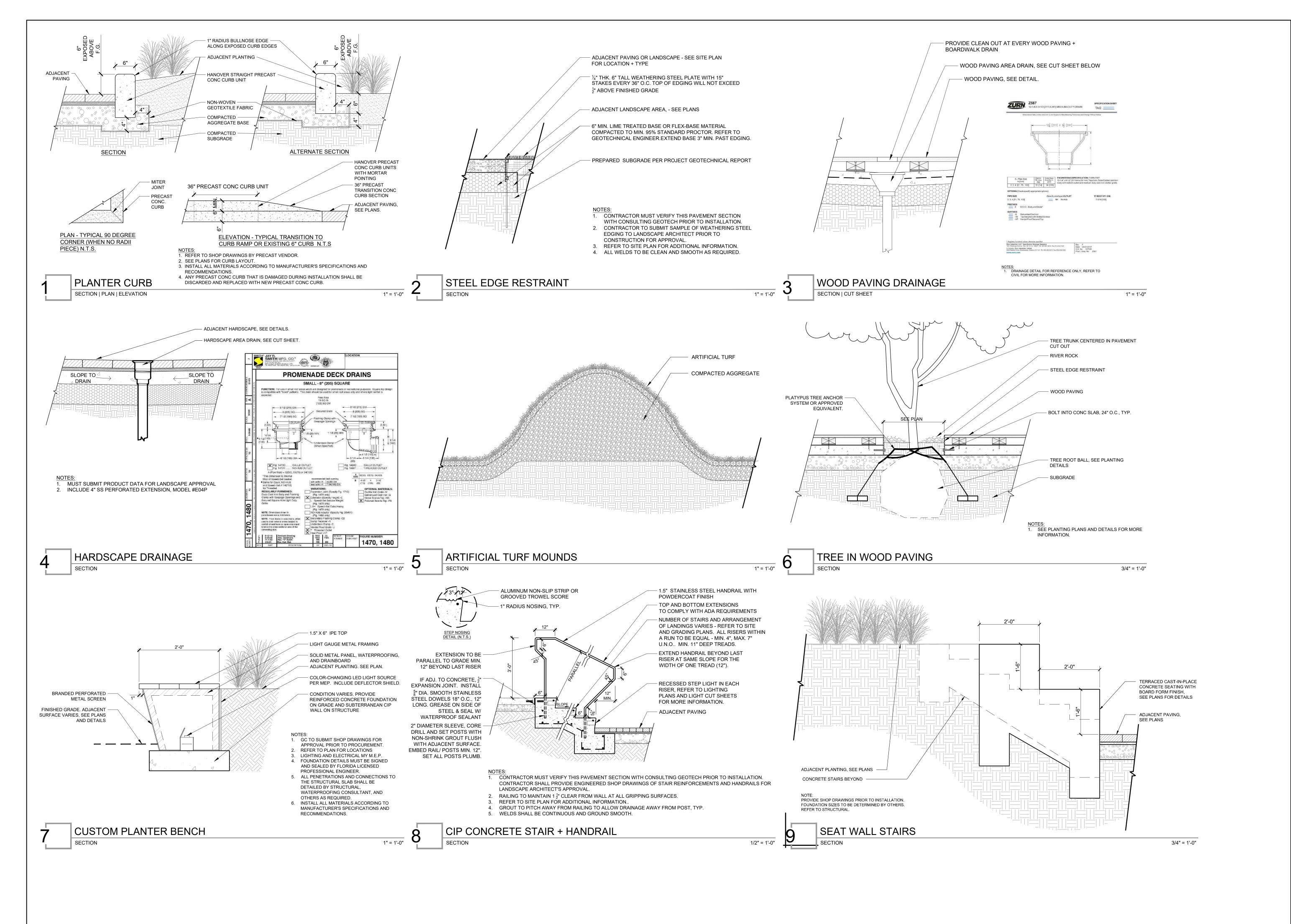
DESIGNED BY: LD
DRAWN BY: ZK
CHECKED BY: AM

VERT: N/A HORZ: AS NOTED

SITE DETAILS

L7-00

__ L*I*



LandDesign.

223 NORTH GRAHAM STREET CHARLOTTE, NC 28202 704.333.0325 WWW.LANDDESIGN.COM

KEY MAP

PRELIMINARY
-FOR REVIEW ONLY-

THESE DOCUMENTS ARE FOR DESIGN REVIEW ONLY AND NOT INTENDED FOR CONSTRUCTION, BIDDING, OR PERMIT PURPOSE. THEY ARE PREPARED BY, OR UNDER THE SUPERVISION OF:

UNIVERSITY
PLACE PHASE 1D

RAM REALTY

201 S ESTES DRIVE

CHAPEL HILL, NC 27514

| DESIGNED BY: LD DRAWN BY: ZK

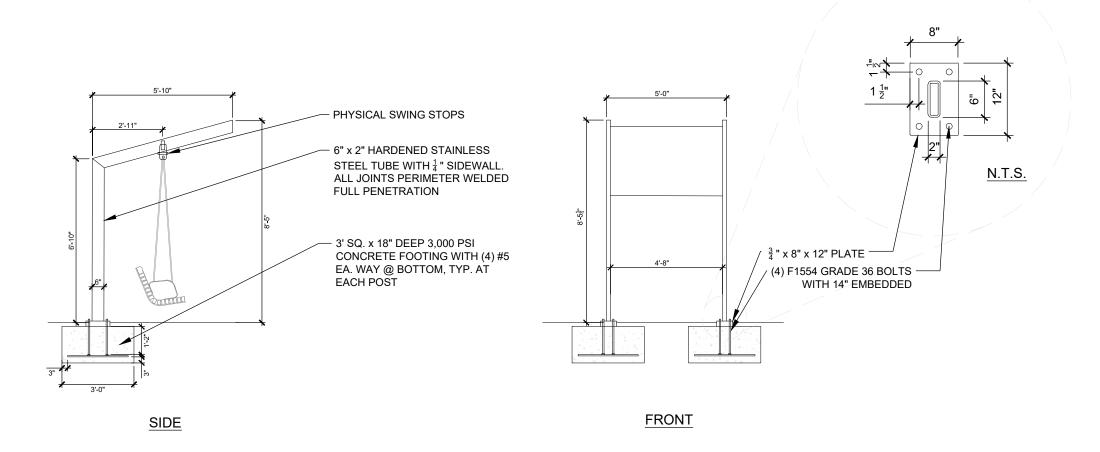
VERT: N/A HORZ: AS NOTED

CHECKED BY: AM

SHEET TITLE

SITE DETAILS

I 7-01



DESIGN INTENT ONLY

NOTES:

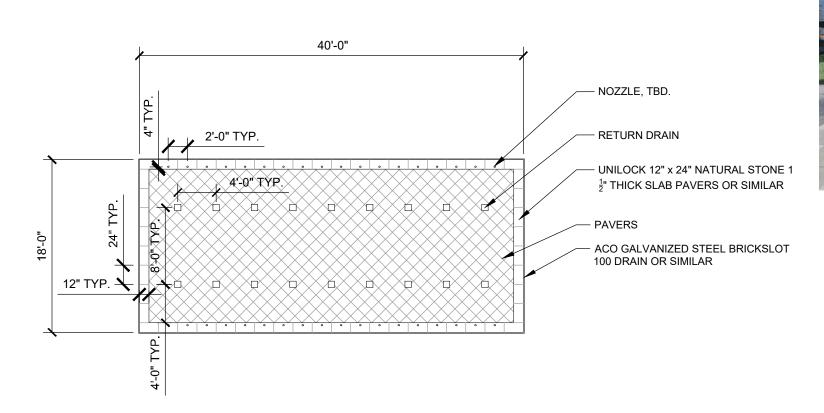
1. CONTRACTOR TO SUBMIT SIGNED & SEALED SHOP DRAWINGS FOR APPROVAL BY LANDSCAPE ARCHITECT PRIOR TO PROCUREMENT TO OF ANY MATERIAL.

2. CONTRACTOR TO SEE MATERIALS AND LAYOUT PLAN FOR ALL TRELLIS SIZES.

3. GRAPHIC FOR DESIGN INTENT ONLY - ALL STRUCTURAL SIZES AND HARDWARE EMBEDMENT TO BE DELEGATED TO CONTRACTOR, THERE IS NO STRUCTURAL REVIEW FROM THE DESIGN TEAM

CUSTOM SWING BENCH

PLAN / ELEVATION / SECTION







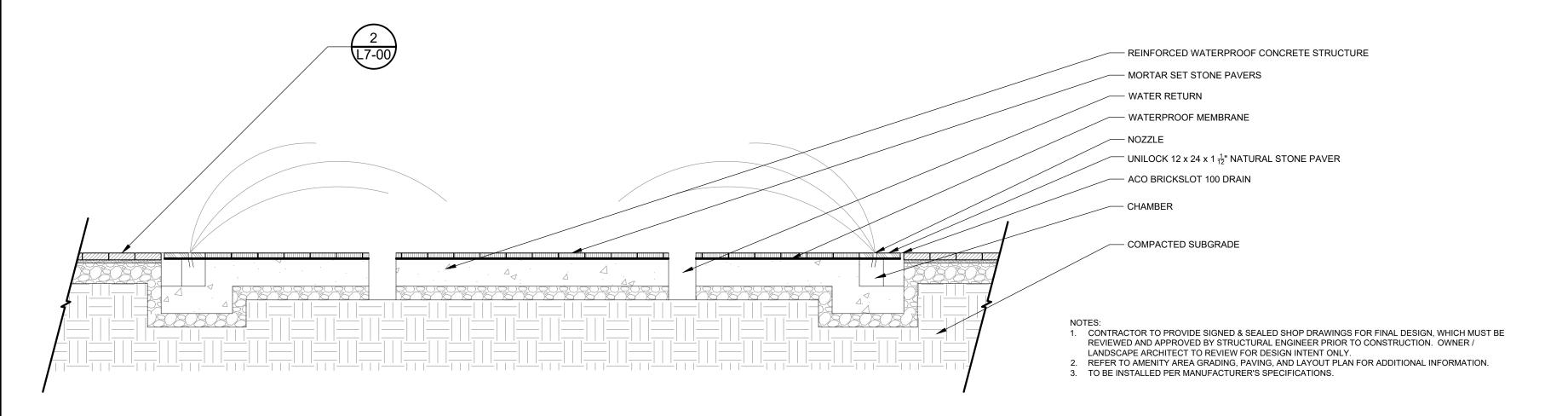


IMAGES FOR DESIGN INTENT ONLY

- 1. DETAILS PROVIDED HERE ARE FOR SITE COORDINATION AND GENERAL INTENT PURPOSE ONLY.
- 2. CONTRACTOR TO PROVIDE SHOP DRAWINGS FOR FINAL DESIGN, WHICH MUST BE REVIEWED AND APPROVED BY STRUCTURAL ENGINEER PRIOR TO CONSTRUCTION. OWNER / LANDSCAPE ARCHITECT TO REVIEW FOR DESIGN INTENT ONLY.
- 2. FINAL COLOR AND FINISH TO BE APPROVED BY OWNER AND LANDSCAPE ARCHITECT
- 3. REFER TO AMENITY AREA GRADING, PAVING, AND LAYOUT PLAN FOR ADDITIONAL INFORMATION.
- 4. TO BE INSTALLED PER MANUFACTURER'S SPECIFICATIONS.

ADD-ALTERNATE INTERACTIVE WATER FEATURE PLAN + CHARACTER IMAGERY

1" = 10'



INTERACTIVE WATER FEATURE

1/2" = 1'-0"

223 NORTH GRAHAM STREET CHARLOTTE, NC 28202 704.333.0325 WWW.LANDDESIGN.COM

PRELIMINARY -FOR REVIEW ONLY-

THESE DOCUMENTS ARE FOR DESIGN REVIEW ONLY AND NOT INTENDED FOR CONSTRUCTION, BIDDING, OR PERMIT PURPOSE. THEY ARE PREPARED BY, OR UNDER THE SUPERVISION OF:

UNIVERSITY PLACE PHASE 1D

RAM REALTY

201 S ESTES DRIVE

CHAPEL HILL, NC 27514

1019418 REVISION / ISSUANCE DESCRIPTION ZCP 11.12.2021 04.22.2022 06.29.2022 4 OWNER COORDINATION 07.26.2022 ZCP 08.24.2022

DESIGNED BY: LD DRAWN BY: ZK CHECKED BY: AM

VERT: N/A HORZ: AS NOTED

SITE DETAILS




FOR DESIGN INTENT ONLY

MANUFACTURER: LOLL DESIGNS PRODUCT NAME: ADIRONDACK CHAIR (CURVED) TALLM AD-4SCT BACK OPTION: CURVED COLOR: SUNSET ORANGE CONTACT: P.877.740.3387 E.SALES@LOLLDESIGNS.COM



MANUFACTURER: LANDSCAPE FORMS MODEL: FREE-STANDING BACKED AUSTIN SIZE: 24" X 72" X 18" COLOR: IPE



MANUFACTURER: MAGLIN
PRODUCT NAME: KONTUR CHAIR, FREESTANDING
FINISH: POWDERCOATED STEEL COLOR: ORANGE, RAL 2009

ADIRONDACK CHAIR CHARACTER IMAGERY

BENCH CUT SHEET

N.T.S.

N.T.S.

1/2" = 1'-0"

BISTRO CHAIR CHARACTER IMAGERY

N.T.S.

1" = 1'-0"

OGDEN MTB-1900-00001 DESCRIPTION: 1900 Series - Ogden Round Table: 29in H x 24in D, Steel Plate Base and Steel Tube Post, Metal Table Top, Surface Mount TO SPECIFY: Select MTB-1900-00001 Choose: - Powdercoat Color DIAMETER: 24" (61cm) MAGLIN'



MANUFACTURER: MAGLIN PRODUCT NAME: OGDEN TABLE SIZE: 24" ROUND FINISH: POWDERCOATED STEEL COLOR: ORANGE, RAL 2009



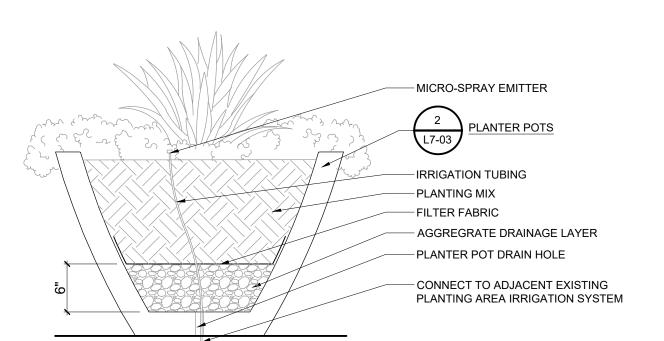
DESIGN INTENT ONLY

PLANTER POT 3: MANUFACTURER: TOURNESOL PRODUCT NAME: DELTA COLLECTION DT-3000 SIZE: 30" TOP, 20" BOTTOM, 24" HEIGHT WEIGHT: 90 LBS COLOR: TBD

PLANTER POT 2:
MANUFACTURER: TOURNESOL
PRODUCT NAME: DELTA COLLECTION DT-3600 SIZE: 36" TOP, 22" BOTTOM, 30" HEIGHT WEIGHT: 130 LBS

PLANTER POT 1: MANUFACTURER: TOURNESOL PRODUCT NAME: DELTA COLLECTION DT-4200 SIZE: 42" TOP, 28" BOTTOM, 36" HEIGHT WEIGHT: 190 LBS COLOR: TBD

NOTE: INSTALL TOURNESOL PLANTERS OR APPROVED EQUAL PER MANUFACTURER'S RECOMMENDATIONS.



- NOTE:

 1. DETAIL IS SCHEMATIC IN NATURE; REFER TO PROJECT DRAWINGS FOR EXACT PLANTER MODEL, PLANTING PLAN, + OTHER INFORMATION.

 DETAIL OF TO PROVIDE ALL NECESSARY MATERIALS FOR COMPLET 2. CONTRACTOR TO PROVIDE ALL NECESSARY MATERIALS FOR COMPLETE + OPERATIONAL INSTALLATION OF THE PLANTER, INCLUDING, SOIL,
- DRAINAGE LAYER, FILTER FABRIC, + OTHER NECESSARY MATERIALS. 3. CONTRACTOR IS RESPONSIBLE TO ENSURE ADEQUATE DRAINAGE IN A MANNER ACCEPTABLE TO OWNER.

BISTRO TABLE CHARACTER IMAGERY

PLANTER POTS CHARACTER IMAGERY

PLANTER POT - INTERNAL DETAILS

RAM REALTY



FOR DESIGN INTENT ONLY

<u>SOFA</u> MANUFACTURER: DEDON COLOR: TBD CONTACT: +1-877-693-3366 657-C Brigham Road

MODEL: SEALINE COLLECTION PIECES: 3-SEATER, LEFT MODULE Greensboro, NC 27409 (USA) TO BE INSTALLED ACCORDING TO MANUFACTURER'S GUIDE

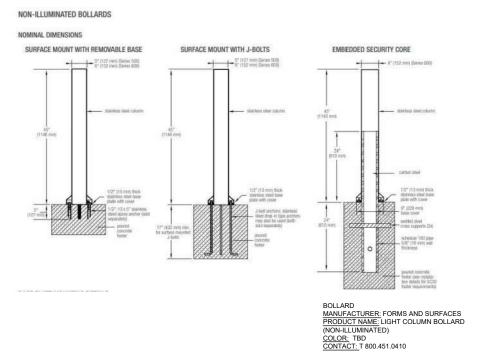




MANUFACTURER : LOLL DESIGNS MODEL : ADIRONDACK SIDE TABLE COLOR: SUNSET ORANGE OR APPROVED CONTACT: sales@lolldesigns.com







NOTE: INSTALL FORMS AND SURFACES BOLLARD OR APPROVED EQUAL PER MANUFACTURER'S RECOMMENDATIONS.

LOUNGE SOFA **CUT SHEET**

SMALL SIDE TABLE

CUT SHEET

SECURITY BOLLARD CUT SHEET

N.T.S.

DESIGNED BY: LD DRAWN BY: ZK CHECKED BY: AM

NO.

VERT: N/A

HORZ: AS NOTED

SITE DETAILS

223 NORTH GRAHAM STREET CHARLOTTE, NC 28202 704.333.0325

WWW.LANDDESIGN.COM

PRELIMINARY -FOR REVIEW ONLY-THESE DOCUMENTS ARE FOR DESIGN REVIEW ONLY AND NOT INTENDED FOR

CONSTRUCTION, BIDDING, OR PERMIT

UNIVERSITY

PLACE PHASE 1D

201 S ESTES DRIVE

CHAPEL HILL, NC 27514

1019418

REVISION / ISSUANCE

4 OWNER COORDINATION 07.26.2022

DATE

11.12.2021

04.22.2022

06.29.2022

08.24.2022

DESCRIPTION

ZCP

ZCP

PURPOSE. THEY ARE PREPARED BY, OR UNDER THE SUPERVISION OF:

L7-03

8/24/2022 2:33 PM DAPHNE BRICE Z:\TEMPLATES\SHEETS\CD SHEETS\LA\SHEET-24X36.DWT



DESIGN INTENT ONLY

MANUFACTURER: FORMS + SURFACES
PRODUCT NAME: TONYO LITTER AND RECYCLING RECEPTACLE NOTE: INSTALL FORMS + SURFACES TRASH RECEPTACLE OR APPROVED EQUAL PER MANUFACTURER'S RECOMMENDATIONS.

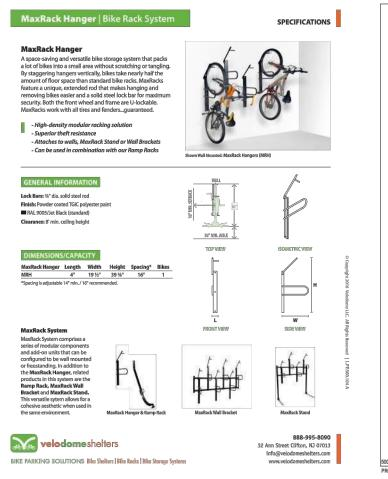
BIKE RACK

CHARACTER IMAGERY

TREE GRATE



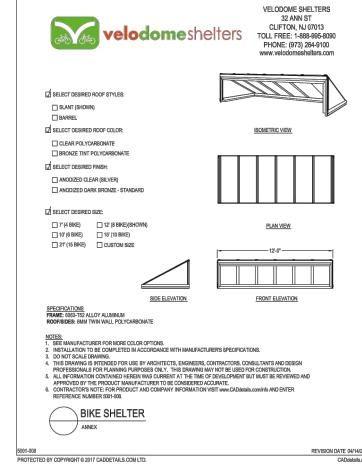
MANUFACTURER: LANDSCAPE FORMS
PRODUCT NAME: BOLA BIKE RACK
FINISH: STAINLESS STEEL SATIN
NOTE: EMBEDDED MOUNTING



LONG TERM BIKE PARKING

CUT SHEET

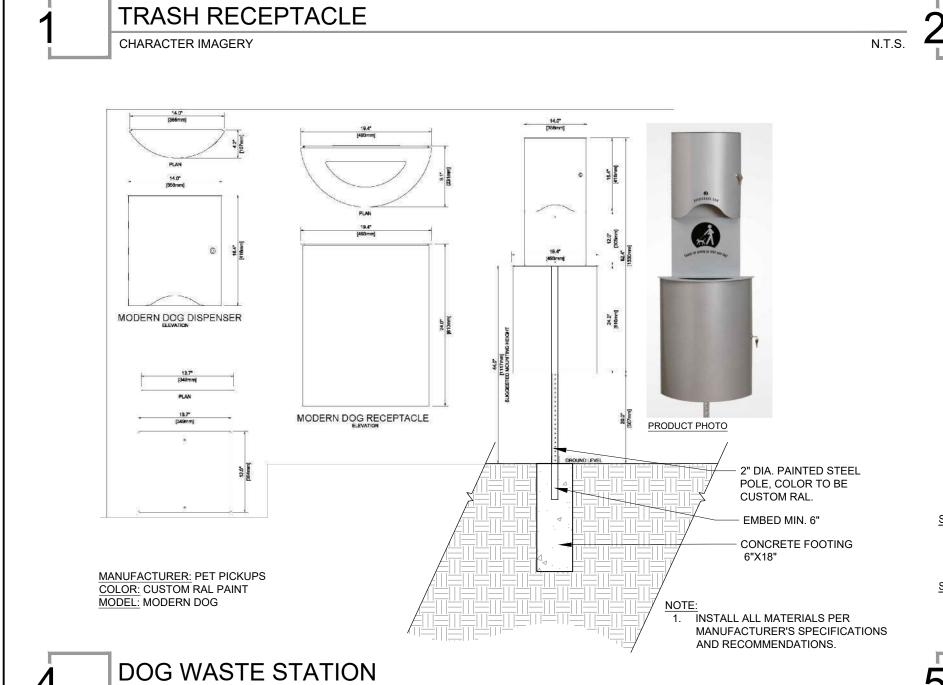
N.T.S.

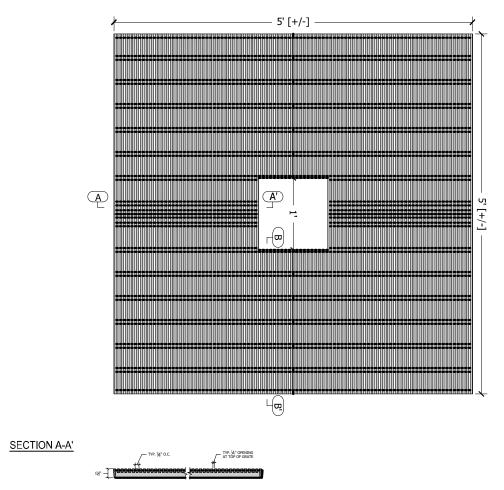


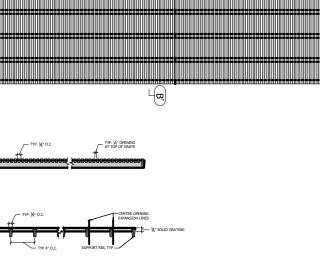
NOTES:


1. ATTACH TO EXISTING STRUCTURES AS PER ARCHITECTURAL


1" = 10'











MANUFACTURER: URBAN ACCESSORIES, INC. 465 EAST 15TH STREET TACOMA, WA 98421 WWW.URBANACCESSORIES.COM

MATERIAL: GREY IRON, ASTM A48 (STANDARD) FINISH:
POLYESTER POWDER COAT, COLOR TO BE DETERMINED

- DIMENSIONS ARE NOMINAL NOTES:
1) CAST IN FOUR PIECES.

 GRATE IS 1-½" THICK AT EDGE.
 CENTER OPENING EXPANSIONS AT 1'-7" AND 2'-3". 4) NO OPENINGS GREATER THAN $\frac{5}{16}$ ", IN CONFORMANCE WITH ADA ACCESSIBILITY GUIDELINES. 5) GRATE WEIGHS 544 LBS.

NOTE: INSTALL LANDSCAPE FORMS DRINK RAIL OR APPROVED EQUAL PER MANUFACTURER'S RECOMMENDATIONS.

DRINK RAIL CHARACTER IMAGERY

N.T.S.

223 NORTH GRAHAM STREET CHARLOTTE, NC 28202 704.333.0325 WWW.LANDDESIGN.COM

PRELIMINARY -FOR REVIEW ONLY-

THESE DOCUMENTS ARE FOR DESIGN REVIEW ONLY AND NOT INTENDED FOR CONSTRUCTION, BIDDING, OR PERMIT PURPOSE. THEY ARE PREPARED BY, OR UNDER THE SUPERVISION OF:

UNIVERSITY PLACE PHASE 1D

> RAM REALTY 201 S ESTES DRIVE

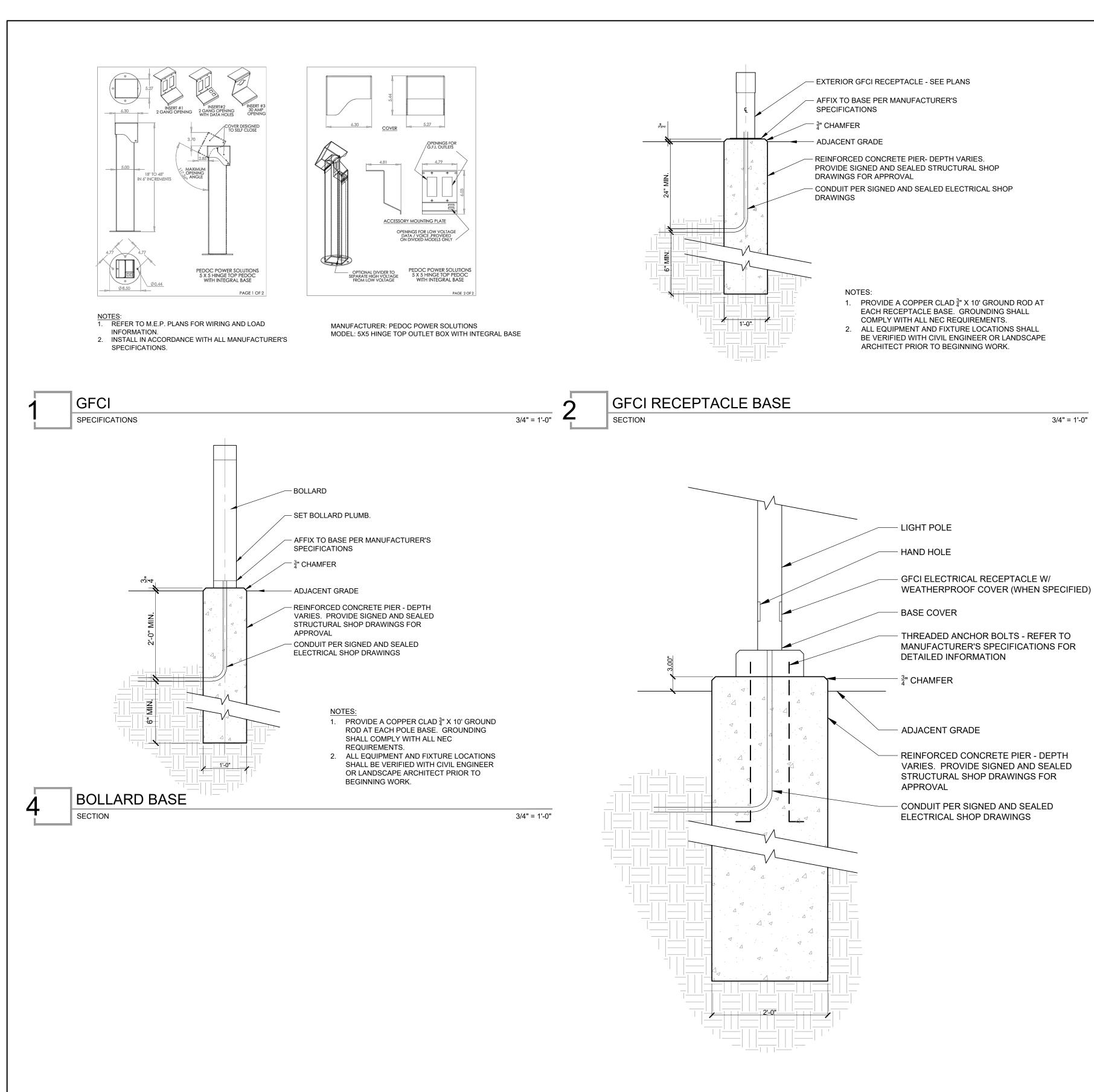
CHAPEL HILL, NC 27514

1019418 REVISION / ISSUANCE DESCRIPTION DATE ZCP 11.12.2021 04.22.2022 06.29.2022 4 OWNER COORDINATION 07.26.2022 08.24.2022 ZCP DESIGNED BY: LD DRAWN BY: ZK CHECKED BY: AM

> VERT: N/A HORZ: AS NOTED

SITE DETAILS

CUT SHEET | SECTION



NOTES:

- 1. PROVIDE A COPPER CLAD \(\frac{3}{4}\)" X 10' GROUND ROD AT EACH POLE BASE. GROUNDING SHALL COMPLY WITH ALL NEC REQUIREMENTS.
- ALL EQUIPMENT AND FIXTURE LOCATIONS SHALL BE VERIFIED WITH CIVIL ENGINEER OR LANDSCAPE ARCHITECT PRIOR TO BEGINNING WORK.

5 LIGHT POLE BASE

SECTION 1" = 1'-0"

STRING LIGHT CONNECTION POINT, REFER TO

PROVIDE ADEQUATE HEIGHT TO ENSURE MIN. 96" CLEARANCE AT LOWEST POINT OF SAG

- ADJACENT MATERIAL -

REFER TO HARDSCAPE AND LAYOUT PLANS

- COMPACTED SUBGRADE

CONCRETE FOOTING.
CONCRETE TO BE 3600 PSI
@ 28 DAYS

PROVIDE SIGNED AND SEALED SHOP DRAWINGS.

2. PROVIDE HAND HOLE AT TOP AND BOTTOM OF EACH

POST TO ALLOW INTERNAL WIRING - NO WIRING, CONDUIT, OR JUNCTION BOXES SHALL BE EXPOSED.

SECTION | PLANS

STRING LIGHTS CONNECTION TO STEEL POLE

WELDED STEEL PLATE TO POLE, 3/16" MIN. THICKNESS.

— ±1" Ø HOLE THROUGH STEEL

4"Ø STEEL POLE

TURN TO TENSION THE STRING LIGHTS AND/OR STAINLESS STEEL CABLE

- TURNBUCKLE

TAKE THE SLACK OUT OF

STRING LIGHT WIRING

BEFORE CONNECTING THROUGH D-SHACKLE

N.T.S.

----- D-SHACKLE

STRING LIGHT WIRING

D-SHACKLE

INSET B: CONNECTION POINT CONCEPT - PLAN VIEW

PLATE

—— STRING LIGHTS, REFER TO DETAIL
—— 9' x 4" Ø STEEL POLE, 3/16" MIN.
THICKNESS. POWDER COAT BLACK

INSET B - THIS DETAIL

LandDesign

223 NORTH GRAHAM STREET CHARLOTTE, NC 28202 704.333.0325 WWW.LANDDESIGN.COM

PRELIMINARY
-FOR REVIEW ONLY-

THESE DOCUMENTS ARE FOR DESIGN REVIEW ONLY AND NOT INTENDED FOR CONSTRUCTION, BIDDING, OR PERMIT PURPOSE. THEY ARE PREPARED BY, OR UNDER THE SUPERVISION OF:

UNIVERSITY PLACE PHASE 1D

RAM REALTY

201 S ESTES DRIVE

2013 E31E3 DKI

CHAPEL HILL, NC 27514

VERT: N/A HORZ: AS NOTED

SITE LIGHTING DETAILS

7.05



1. REFER TO ENLARGED ELEVATIONS FOR MATERIAL AND FINISH IDENTIFICATION.

2. FLOOD BARRIERS ARE REQUIRED AT EACH NEW DOOR OPENING AND NEW WINDOW THAT EXTENDS TO GRADE. FLOOD BARRIER SHALL BE SECURED TO CONCRETE STEM WALL AT BOTH ENDS, BASIS OF DESIGN - FLOOD LOG SYSTEM. MANUFACTURED BY FLOOD BARRIER, LLC.

3. LIGHTING (DESIGN FORTHCOMING) TO BE INSTALLED AT THE

 AT EACH STOREFRONT ENTRY ALONG THE UNDERSIDE OF BUILDING CANOPIES AND OVERHANGS

1435 WEST MOREHEAD STREET SUITE 160 CHARLOTTE, NC 28208 BEHIND PERFORATED MATERIALS IN A WALL WASH

704.334.1716

ARCHITECTURE

BEACHAM BUNCE + MANLEY ARCHITECTURE PLLC

WWW.BBM-ARCH.COM

ZCP SUBMITTAL

UNIVERSITY PLACE RETAIL MAIN STREET



LOCATION / CHAPEL HILL, NC **PROJECT #** / 18RAM500 **DATE** / 04.22.22

COPYRIGHT 2021 BB+M ARCHITECTURE PLLC

		* *	to the second se
· ".			Revisions
٠. ٠	· · · ·	No.	Description Date
· .			
٠			
٠٠			

ELEVATIONS - OVERALL

OVERALL WEST MAIN ST ELEV. SCALE: 1/16'' = 1'-0''

TENANT

TENANT

EL 288' - 6"
TOP OF PARAPET (NEW)

EL 286' - 9"

TOP OF STEEL @ HIGH

EL 281' - 6"

TOP OF PARAPET (TYP EXISTING)

EL 280' - 10"

TOP OF STEEL @ SOU H SIDE

TENANT



BB+VI ARCHITECTURE

BEACHAM BUNCE + MANLEY ARCHITECTURE PLLC

1435 WEST MOREHEAD STREET SUITE 160 CHARLOTTE, NC 28208

WWW.BBM-ARCH.COM

704.334.1716

ZCP SUBMITTAL

UNIVERSITY PLACE
RETAIL MAIN STREET



LOCATION / CHAPEL HILL, NC
PROJECT # / 18RAM500

DATE / 04.22.22


DRAWN / BB+M

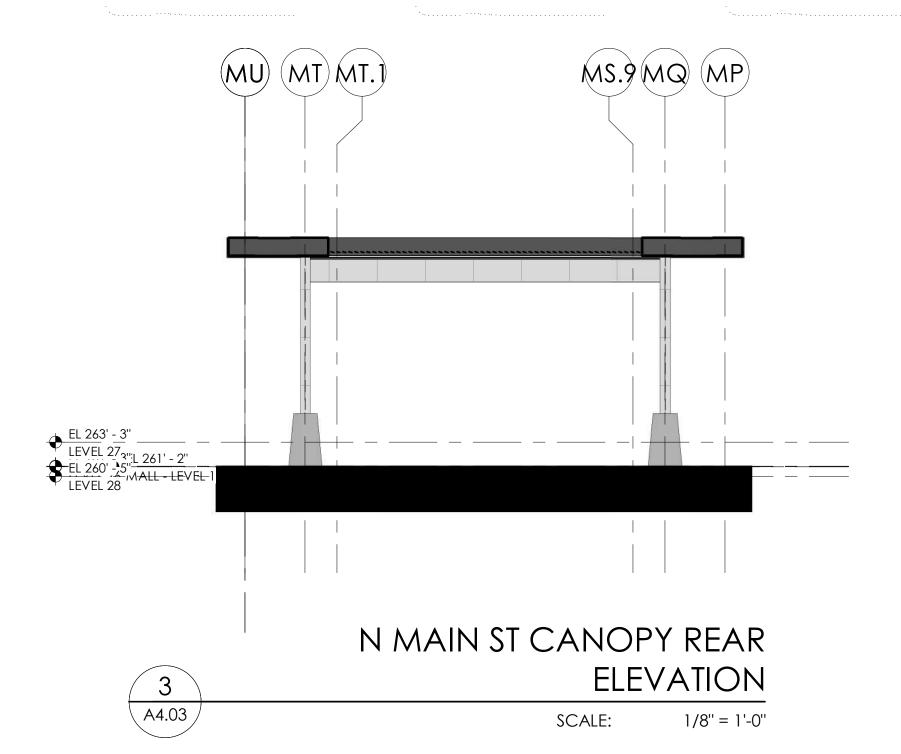
COPYRIGHT 2021 BB+M ARCHITECTURE PLLC.

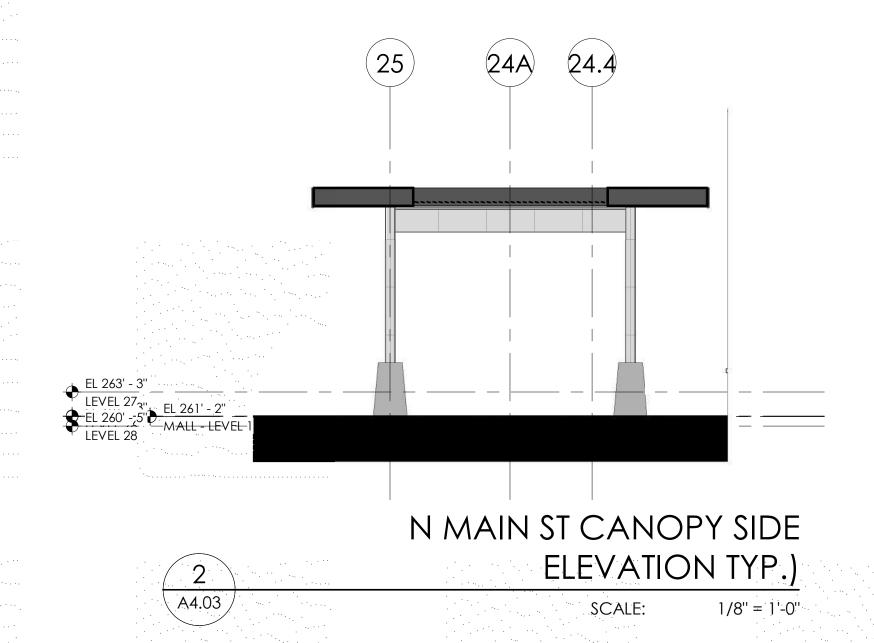
	11,000	
		Revisions
	No.	Description Date

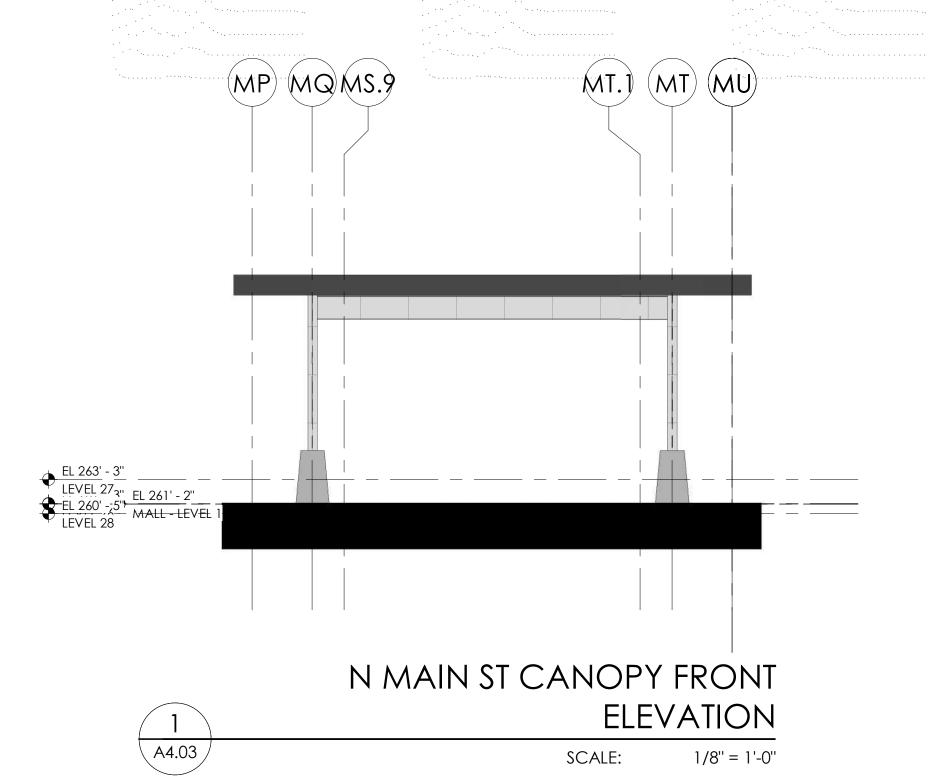
ELEVATIONS -ENLARGED

A4.02









FINISH LEGEND & NOTES

- CIP-1 DESCRIPTION: CAST IN PLACE CONCRETE FINISH: CLASS 1 FINISH, MATTE
- CIP-2

 DESCRIPTION: CAST IN PLACE CONCRETE
 FINISH: CLASS 1 FINISH, MATTE
 COLOR: SHERWIN WILLIAMS 7069 IRON ORE
- STC-1 DESCRIPTION: STUCCO VENEER

 MANUFACTURER: STO

 SYSTEM: POWERWALL

 COLOR: STOCOLOR 800 COLLECTION, 37110

 FINISH: FINE

 NOTE: OUTSULATION CLTO BE USED ON NEW
 - NOTE: OUTSULATION CI TO BE USED ON NEW EXTERIOR WALLS, REFER TO WALL ASSEMBLIES

 DESCRIPTION: HORIZONTAL WOOD VENEER MANUFACTURER: PRODEMA

SYSTEM: PRODEX PHENOLIC PANEL

MP-1

DESCRIPTION: COMPOSITE PANEL SYSTEM

MANUFACTURER: DRI DESIGN

SYSTEM: EMBOSSED PANEL SYSTEM

COLOR: TO BE COORDINATED WITH TENANT

NOTE: 3/8" JOINT, TYP.

COLOR: RUSTIK

- MP-2
 DESCRIPTION: COMPOSITE PANEL SYSTEM
 MANUFACTURER: DRI DESIGN
 SYSTEM: PAINTED ALUMINUM SYSTEM
 COLOR: SHERWIN WILLIAMS 7069 IRON ORE, OR
 APPROVED EQ.
- MP-3

 DESCRIPTION: SINGLE SKIN METAL PANEL SYSTEM

 MANUFACTURER: CENTRIA

 SYSTEM: IW-20A

COLOR: 9922 STEEL GREY

NOTE: VERTICAL

- LCP-1

 DESCRIPTION: LASER CUT PANEL SYSTEM
 MANUFACTURER: ARTISAN PANELS INC.
 SYSTEM: 1/8" ALUMINUM PAINTED SYSTEM
 MOUNTING: 1/4" COUNTERSUNK EDGE HOLES
 COLOR: TBD
 PATTERN: 143-RETRO
- SF-1 DESCRIPTION: NEW STOREFRONT SYSTEM
 MANUFACTURER: KAWNEER
 SYSTEM: 451 SERIES
 COLOR: BLACK
 FINISH: ANODIZED ALUMINUM
 NOTE: TYPICAL NEW UNITS
- CW-1
 DESCRIPTION: NEW CURTAIN WALL SYSTEM
 MANUFACTURER: KAWNEER
 SYSTEM: 1600 L-R WALL
 COLOR: BLACK
 FINISH: ANODIZED ALUMINUM
 NOTE: TYPICAL NEW UNITS
- CW-2

 DESCRIPTION: NEW CURTAIN WALL SYSTEM
 MANUFACTURER: KAWNEER
 SYSTEM: 1600 L-R WALL
 COLOR: LIGHT SEQUIN
 FINISH: PAINTED
 NOTE: TYPICAL ESTES ENTRY UNITS
- BRK-1

 DESCRIPTION: BRICK VENEER

 MANUFACTURER: TRIANGLE BRICK OR EQUAL

 COLOR: WHITE / MORTAR: TBD (COLORED)

 NOTE: UTILITY SIZE BRICKS
- BRK-2 DESCRIPTION: THIN BRICK VENEER
 MANUFACTURER: FIRECLAY TILE
 COLOR: OZARK
 MORTAR: TBD (COLORED)
- SD-1

 DESCRIPTION: ALUM. HORIZ. SHADING DEVICE

 MANUFACTURER: AMETCO OR EQUAL

 COLOR: MATCH STOREFRONT

 NOTE: WALL SUBSTRATE TO BE PTD. BLACK (TBD)
- P-1 DESCRIPTION: LIGHT PAINT COLOR
 MANUFACTURER: SHERWIN WILLIAMS
 COLOR: 7004 SNOWBOUND
 NOTE: SEE NOTE 1
- P-2 DESCRIPTION: DARK PAINT COLOR
 MANUFACTURER: SHERWIN WILLIAMS
 COLOR: 7069 IRON ORE
 NOTE: SEE NOTE 1

NOTES

1. PAINTED SURFACES ARE TO BE PREPARED PER MANUF.
SPECIFICATION. PAINT SHALL BE APPLIED IN THE RECOMMENDED
NUMBER OF COATS BASED ON THE SUBSTRATE. SHEEN TBD.

2. MATERIALS SPECIFIED HERE ARE BASIS OF DESIGN.

1435 WEST MOREHEAD STREET SUITE 160 CHARLOTTE, NC 28208 704.334.1716

ARCHITECTURE

BEACHAM BUNCE + MANLEY ARCHITECTURE PLLC

WWW.BBM-ARCH.COM

ZCP SUBMITTAL

UNIVERSITY PLACE
RETAIL MAIN STREET



LOCATION / CHAPEL HILL, NC
PROJECT # / 18RAM500
DATE / 04.22.22

DRAWN / BB+M

COPYRIGHT 2021 BB+M ARCHITECTURE PLLC.

Revisions

No. Description Date

ELEVATIONS -ENLARGED

A4.03



FINISH LEGEND & NOTES

COLOR: SHERWIN WILLIAMS 7069 IRON ORE

MANUFACTURER: STO SYSTEM: POWERWALL COLOR: STOCOLOR 800 COLLECTION, 37110 FINISH: FINE NOTE: OUTSULATION CI TO BE USED ON NEW EXTERIOR WALLS, REFER TO WALL ASSEMBLIES

DESCRIPTION: HORIZONTAL WOOD VENEER MANUFACTURER; PRODEMA SYSTEM: PRODEX PHENOLIC PANEL COLOR: RUSTIK NOTE: 6" x 8'-0" MAX PANEL

DESCRIPTION: COMPOSITE PANEL SYSTEM MANUFACTURER: DRI DESIGN SYSTEM: EMBOSSED PANEL SYSTEM COLOR: TO BE COORDINATED WITH TENANT NOTE: 3/8" JOINT, TYP.

DESCRIPTION: COMPOSITE PANEL SYSTEM MANUFACTURER: DRI DESIGN SYSTEM: PAINTED ALUMINUM SYSTEM COLOR: SHERWIN WILLIAMS 7069 IRON ORE, OR APPROVED EQ.

DESCRIPTION: SINGLE SKIN METAL PANEL SYSTEM MANUFACTURER: CENTRIA SYSTEM: IW-20A COLOR: 9922 STEEL GREY

DESCRIPTION: LASER CUT PANEL SYSTEM MANUFACTURER: ARTISAN PANELS INC. SYSTEM: 1/8" ALUMINUM PAINTED SYSTEM MOUNTING: 1/4" COUNTERSUNK EDGE HOLES COLOR: TBD PATTERN: 143-RETRO

DESCRIPTION: NEW STOREFRONT SYSTEM MANUFACTURER: KAWNEER SYSTEM: 451 SERIES COLOR: BLACK FINISH: ANODIZED ALUMINUM

DESCRIPTION: NEW CURTAIN WALL SYSTEM MANUFACTURER: KAWNEER SYSTEM: 1600 L-R WALL COLOR: BLACK FINISH: ANODIZED ALUMINUM NOTE: TYPICAL NEW UNITS

DESCRIPTION: NEW CURTAIN WALL SYSTEM MANUFACTURER: KAWNEER SYSTEM: 1600 L-R WALL COLOR: LIGHT SEQUIN FINISH: PAINTED NOTE: TYPICAL ESTES ENTRY UNITS

MANUFACTURER: TRIANGLE BRICK OR EQUAL. COLOR: WHITE / MORTAR: TBD (COLORED)

DESCRIPTION: THIN BRICK VENEER MANUFACTURER: FIRECLAY TILE COLOR: OZARK

DESCRIPTION: ALUM. HORIZ. SHADING DEVICE MANUFACTURER: AMETCO OR EQUAL COLOR: MATCH STOREFRONT NOTE: WALL SUBSTRATE TO BE PTD. BLACK (TBD)

DESCRIPTION: LIGHT PAINT COLOR MANUFACTURER: SHERWIN WILLIAMS COLOR: 7004 SNOWBOUND NOTE: SEE NOTE 1

1. PAINTED SURFACES ARE TO BE PREPARED PER MANUF. SPECIFICATION. PAINT SHALL BE APPLIED IN THE RECOMMENDED NUMBER OF COATS BASED ON THE SUBSTRATE. SHEEN TBD. 2. MATERIALS SPECIFIED HERE ARE BASIS OF DESIGN.

DESCRIPTION: CAST IN PLACE CONCRETE FINISH: CLASS 1 FINISH, MATTE

DESCRIPTION: CAST IN PLACE CONCRETE FINISH: CLASS 1 FINISH, MATTE

DESCRIPTION: STUCCO VENEER

NOTE: 3/8" JOINT, TYP.

NOTE: VERTICAL

NOTE: TYPICAL NEW UNITS

DESCRIPTION: BRICK VENEER NOTE: UTILITY SIZE BRICKS

MORTAR: TBD (COLORED)

DESCRIPTION: DARK PAINT COLOR MANUFACTURER: SHERWIN WILLIAMS COLOR: 7069 IRON ORE NOTE: SEE NOTE 1

ARCHITECTURE

BEACHAM BUNCE + MANLEY ARCHITECTURE PLLC

1435 WEST MOREHEAD STREET SUITE 160 CHARLOTTE, NC 28208

WWW.BBM-ARCH.COM

704.334.1716

ZCP SUBMITTAL

UNIVERSITY PLACE RETAIL MAIN STREET



LOCATION / CHAPEL HILL, NC PROJECT # / 18RAM500 **DATE** / 04.22.22

DRAWN / BB+M

COPYRIGHT 2021 BB+M ARCHITECTURE PLLC.

ELEVATIONS -ENLARGED



44.7			
		Revisions	
٠	No.	Description	Date
			and the factor of the same of
		•	

		the second secon	********



CIP-2 DESCRIPTION: CAST IN PLACE CONCRETE, PAINTED

BEACHAM BUNCE + MANLEY ARCHITECTURE PLLC

ARCHITECTURE

1435 WEST MOREHEAD STREET SUITE 160 CHARLOTTE, NC 28208 704.334.1716

WWW.BBM-ARCH.COM

ZCP SUBMITTAL

UNIVERSITY PLACE RETAIL BUILDINGS 2 & 3

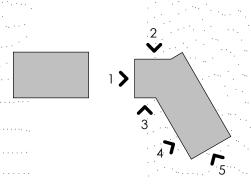


LOCATION / CHAPEL HILL, NC PROJECT # / 18RAM500 **DATE** / 04.22.2022 DRAWN / BB+M

COPYRIGHT 2021 BB+M ARCHITECTURE PLLC

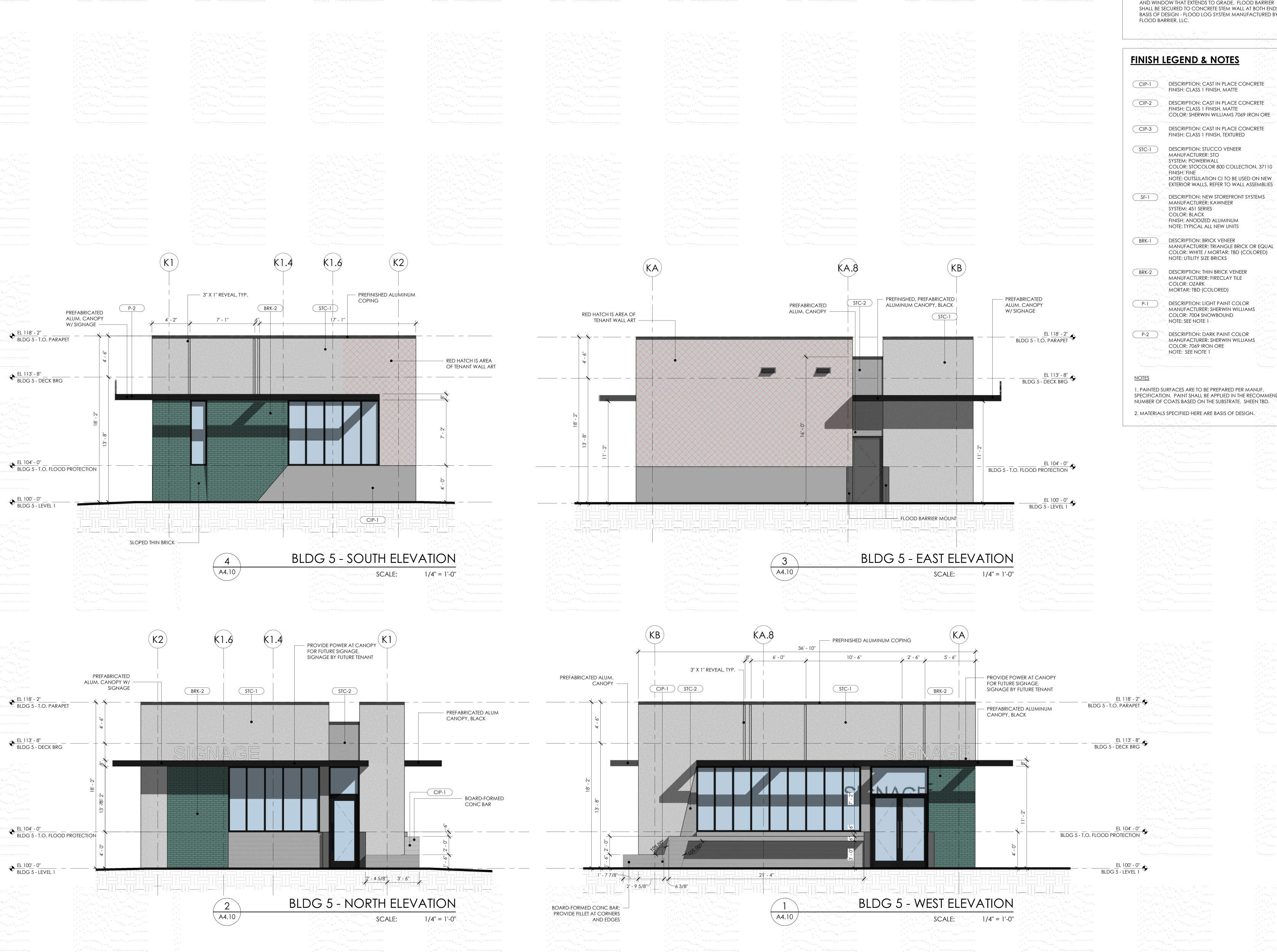
· ".			Revisions
	*****	No.	Description Date
		14.7	
	• • • • • • • • • • • • • • • • • • • •		
٠.,			

BLDG 3 - ELEVATIONS





		Revisions	
· · · ·	No.	Description	Date
			· · · · · · · · · · · · · · · · · · ·



ARCHITECTURE

FLOOD BARRIERS ARE REQUIRED AT EACH DOOR OPENING AND WINDOW THAT EXTENDS TO GRADE. FLOOD BARRIER SHALL BE SECURED TO CONCRETE STEM WALL AT BOTH ENDS. BASIS OF DESIGN - FLOOD LOG SYSTEM MANUFACTURED BY

BEACHAM BUNCE + MANLEY ARCHITECTURE PLLC

1435 WEST MOREHEAD STREET

CHARLOTTE, NC 28208 704.334.1716

WWW.BBM-ARCH.COM

SUITE 160

MANUFACTURER: FIRECLAY TILE

DESCRIPTION: LIGHT PAINT COLOR MANUFACTURER: SHERWIN WILLIAMS

DESCRIPTION: DARK PAINT COLOR MANUFACTURER: SHERWIN WILLIAMS

1. PAINTED SURFACES ARE TO BE PREPARED PER MANUF. SPECIFICATION. PAINT SHALL BE APPLIED IN THE RECOMMENDED NUMBER OF COATS BASED ON THE SUBSTRATE. SHEEN TBD

ZCP SUBMITTAL

UNIVERSITY PLACE **RETAIL BUILDING 5**



LOCATION / CHAPEL HILL, NC **PROJECT #** / 18RAM500 **DATE** / 04.22.2022

DRAWN / BB+M

COPYRIGHT 2021 BB+M ARCHITECTURE PLLC.

· ".			Revisions	
1	1	No.	Description	Date
· . · · ·	* .	79.7		
· .				
	٠.,			

EXTERIOR ELEVATIONS -BUILDING 5



FINISH LEGEND & NOTES

CIP-1 DESCRIPTION: CAST IN PLACE CONCRETE

CIP-2 DESCRIPTION: CAST IN PLACE CONCRETE

FINISH: CLASS 1 FINISH, MATTE

ARCHITECTURE

FLOOD BARRIERS ARE REQUIRED AT EACH DOOR OPENING AND WINDOW THAT EXTENDS TO GRADE. FLOOD BARRIER SHALL BE SECURED TO CONCRETE STEM WALL AT BOTH ENDS. BASIS OF DESIGN - FLOOD LOG SYSTEM MANUFACTURED BY FLOOD BARRIER, LLC.

BEACHAM BUNCE + MANLEY ARCHITECTURE PLLC

1435 WEST MOREHEAD STREET SUITE 160 CHARLOTTE, NC 28208

WWW.BBM-ARCH.COM

704.334.1716

ZCP SUBMITTAL

UNIVERSITY PLACE

RETAIL BUILDING 4

people making places

LOCATION / CHAPEL HILL, NC **PROJECT #** / 18RAM500 **DATE** / 04.22.2022 DRAWN / BB+M

COPYRIGHT 2021 BB+M ARCHITECTURE PLLC.

visions
VISIOIIS
cription Date

EXTERIOR ELEVATIONS -BUILDING 4